
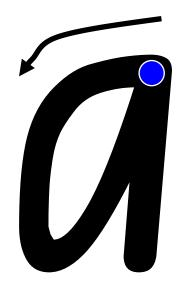
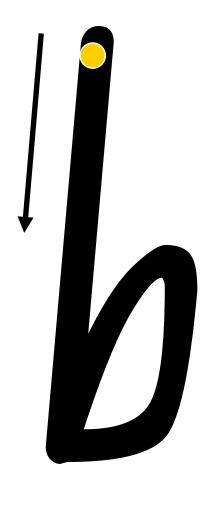
Draw a loop, then a line at the back, a for apple starts the alphabet pack ...






b for banana, nice and yellow. His bed has a line and the loop is his pillow.




Make a curve like half the sun, just with that c for car is done





©K-3TeacherResources.com


In d for dino, a loop and line meet - at the end of the bed where you put your feet ...



e for elephant goes up and curves round - so now you the letter e have found.









©K-3TeaherResources.com

A loop with a tail now take a look, in q for quitar, the tail has a hook



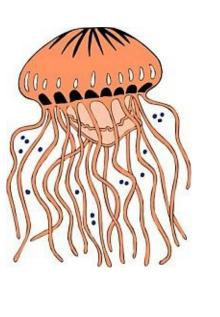
Down from top to bottom you march, h for helicopter then draws an arch...



This one you could draw with a blindfold - a line with a dot, i for igloo is cold

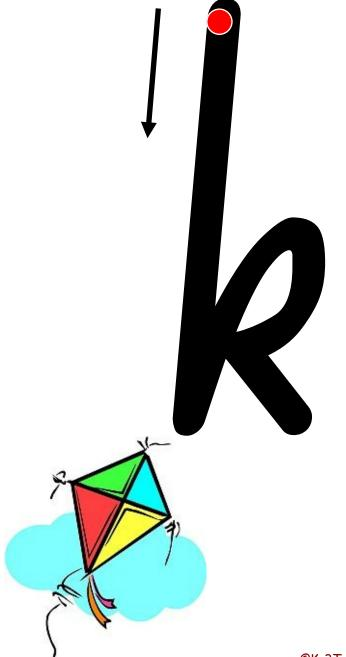


j for jellyfish has a hook on its tail, remember the dot and you cannot fail




©K-3TeaherResources.com

A line up to a loop, kick it out to end, k for kite can be your friend




Only a line makes for leaf. It's very easy and very brief

Make a line and an arch and then another, m for monkey and m for mother




©K-3TeaherResources.com

Make a line and an arch only one, n for nail is lots of fun




o for octopus is just like nought. It's just a circle of a sort...



p tor pumpkin lying on the ground. First there's a tail then a loop goes round...




First a loop with a hooked tail going down, q for queen is wearing her crown...




A small line down and back up you swoop, r for rain has a little droop...




Curves that back and forwards spread, s for sun – put your hat on your head!...






A curve like a cup with a line going down, for umbrella is a smile, not a frown...



A small line down and a curved line makes a cup, v for volcano is downside up!




Down, up, down, up – w does flow, w for watch tells the time we all know...

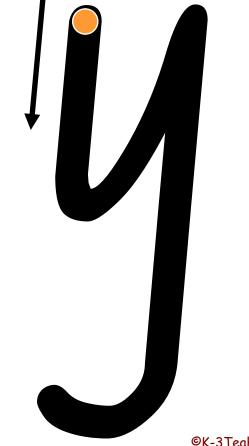




A line leaning that way another leaning this, X for Xylophone is a cross you cannot miss

A cup with a hooked tail and what do you get? y for yo-yo near the end of the alphabet.





Across and down and across you see, z for zipper - the end of our abc

